

Single and Dual-Frequency

This version of Airmar's M163 is available in two configurations. The first packs a 28 kHz, 2 kW array in a compact, SEALCAST[™] housing. The second configuration uses nine, ceramic elements that resonate at both 28 kHz and 50 kHz and results in a very compact, dual-frequency transducer. The 75 kHz, M163 features an efficient highly-sensitive 19-element array. Its design is easier and less costly to install than magno-restrictive transducers requiring steel tanks. Both configurations have very high-efficiency and sensitivity for their size, resulting in excellent deep-water performance. The 33 kHz, 200 kHz, and 210 kHz, dual-beam transducers have conical beam patterns and minimal sidelobes that provide accurate depth measurements in both shallow and deep-water.

Options

- Temperature sensor
- Impedance to customer specifications using matching transformer
- Available as special order unit with 75 kHz-G array



Sensing Technology

External-Mount 500 W - 2 kW Broadband

dband

Applications

- Shallow and deep-water survey
- Commercial fishing vessels

Features

- Low-ringing and low-sidelobes at 28 kHz, 38 kHz, and 75 kHz allows fisherman to see bottom structure clearly and to easily discriminate between bottom structure and target fish
- Fairing vertically orients sound beams for stronger return echoes resulting in optimal sounder performance
- Narrow beams and low sidelobes provide clear bottom detail
- Matching transformer provides pure, resistive load
- Stuffing tubes are available to form a watertight conduit for cable routing and are available in a variety of materials to match all hull types
- Can be mounted on a towed body, directly to a wood and fiberglass hull, or as an in-hull in a fiberglass hull for precise echosounding—even at speeds over 20 knots (23 MPH)
- Streamlined shape minimizes drag
- All mounting hardware included
- Seamless, SEALCAST™, urethane housing for long life underwater

www.airmar.com

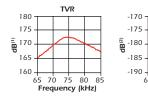


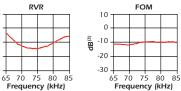
Frequencies	Configura- tion	Beamwidth (@-3 dB)	RMS Power (W)	FOM (dB)	Q	Series Impedance (R-jX)
28 kHz-Q		CALL	2 kW	-10	9	90-j0(Ω)
28 kHz-D/ 50 kHz-D	0	17° x 28° 10° x 16°	1.6 kW	-12 -12	9 16	110-j10(Ω) 180-j90(Ω)
28 kHz-E	~~	29°	1 kW/	-14	9	70-j0(Ω)
33 kHz-D	***	19°	1 kW/	-13	7	125-j0(Ω)
50 kHz-AE	~~	19°	1 kW/	-14	8	222-j80(Ω)
75 kHz-L		10°	1.5 kW	-10	6	70-j0(Ω)
200 kHz-H	\bigcirc	9°	600 W	-18	24	110-j0(Ω)
200 kHz-BClq Broadband	0	8°	500 W	-16	2.3	60-j0(Ω)
210 kHz-C	\bigcirc	8°	600 W	-12	27	100-j0(Ω)

Technical Data—75 kHz-L

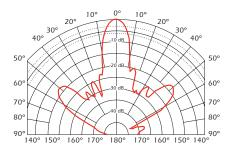
TVR in dB re 1 μ Pa/Volt at 1 m

RVR in dB re 1 Volt/µPa





Directivity Pattern-75 kHz-L







SPECIFICATIONS

Weight: 28 kHz, 28/50 kHz, 50 kHz, 75 kHz—7.8 kg (17 lb) 33 kHz, 200 kHz, and 210 kHz—20 kg (44 lb)

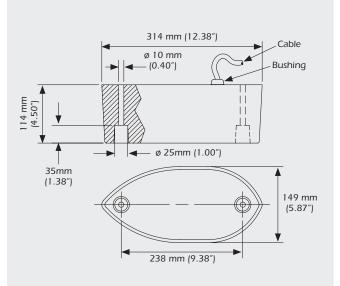
Acoustic Window: Urethane

Housing Material: Cast urethane

Cable Type: C-44

Three shielded twisted pair (two 2-18 AWG and one 2-22 AWG) with foil and braided shield overall, black TPR jacket, 11 mm (7/16") diameter

DIMENSIONS



©Airmar Technology Corporation

M163_rE 05/29/14

As Airmar constantly improves its products, all specifications are subject to change without notice. All Airmar products are designed to provide high levels of accuracy and reliability, however they should only be used as aids to navigation and not as a replacement for traditional navigation aids and techniques. SEALCAST^M is a trademark of Airmar Technology Corporation. Other company or product names mentioned in this document may be trademarks or registered trademarks of their respective companies, which are not affiliated with Airmar.