

# **Compressed air conditioning**



Service unit 3-piece	
Size 3	
FRL 33	FRL 34
G 1/2	G 3/4
0.5 to 10 bar 0.5 to 16 bar	
-[0]-	

# **Characteristics**

Туре	FRL 33	FRL 34
Port	G 1/2	G 3/4
Pressure gauge port	G 1/4	
Type of construction	Diaphragm pressure regulator with self-relieving design     Centrifugal filter     Sintered filter element     Proportional lubricator	
Input pressure p <sub>1</sub>	Max. 16 bar with plastic bowl Max. 20 bar with metal bowl	
Input pressure p₁	Min. 1.5 bar	
with fully-automatic drain	Max. 16 bar	
Control range p <sub>2</sub>	0.5 to 10 bar / 0.5 to 0.1 to 3 bar / 0.2 to	
Mounting position	Vertical, drain plug	at bottom
Mounting type	Bracket on regulato Bracket and two thr	
Medium temperature	Max. 60 °C (other	temperature
Ambient temperature	Max. 60 °C ranges	s on request)
Filter rating	5 μm, 8 μm on requ	est
Bowl capacity	Filter: Max. 50 cm <sup>3</sup>	condensate
	Oil-mist lubricator	: 125 cm <sup>3</sup>
Condensate drain	Semi-automatic	
	Fully-automatic on r	equest
Weight [g]	2370	

# **Materials**

Part		Material
Head piece (body)		Z 410
Spring bonnet		POM-brass
Diaphragm	$\rightarrow$	NBR-brass
Pressure spring		Galvanised steel
Valve cone	$\rightarrow$	NBR-brass
Counter-pressure spring		Stainless steel
O-ring 50 x 2	$\rightarrow$	NBR
Filter element 5 µm		PE
Condensate bowl		Polycarbonate
Air deflector		POM
Baffle		PA
Oil bowl		Polycarbonate
Oil fill plug		POM-NBR
Joiner set		Z 410-steel-NBR
Sight dome		PA
Sight dome - metal		Zinc-glass-NBR

# **Ordering information**



Port	
33	G 1/2
34	G 3/4
Options	
K-HA	Plastic bowl
M-SR	Metal bowl with sight glass
S	Bowl guard

## Order example: FRL 33 K-HA

Please use the suffix »A« to order fully-automatic drain

# **Description**

- Simple block mounting with other devices
  - Joiner sets (KP 33) required for block mounting
  - Pressure setting can be locked by pushing the knob down
  - Flow direction indicated by arrows
  - Entry in direction of arrow
  - Independent of inletpressure
  - Pressure gauge  $\varnothing$  50 mm included
  - Lockable adjusting knob (on request)
  - Filter rating acc. to ISO 4003
  - Bowl guard can be retrofitted without tools
  - Oil can be filled under pressure

# Recommended oil

### Special pneumatic oil 32

Viscosity at 40 °C: 32 cSt [mm²/s] Temperature range: -35 to +85 °C

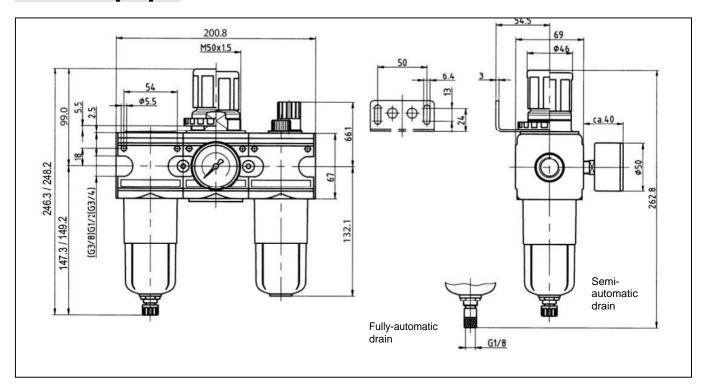
Oil bowls made of plastic (polycarbonate) are corroded by additives, anti-freeze agents and synthetic oils. We therefore recommend using mineral oils from approx. 22 to 32 cSt or up to 68 cSt in conjunction with impact tools.

Metal bowls and metal sight domes should be used for all other oil grades.

# **Compressed air conditioning**



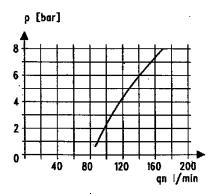
# **Dimensions [mm]**



# Flow characteristic

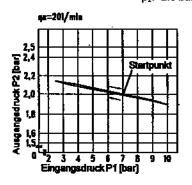
# ρ<sub>2</sub> [bar] ρ<sub>1</sub> = 8 bar 8 6 4 2 0 1000 2000 3000 4000 5000 qn 1/min

# Lubricator operating limit



# **Hysteresis**

Hysteresis of  $p_2$  as a function of rising (falling)  $p_1$  at a constant draw-off rate QN 20 l/min Basic setting (starting point):  $p_1$ : 7.0 bar  $p_2$ : 2.0 bar



## Flow rates at $p_1 = 8$ bar

Output pressure $p_2 = [bar]$		6
Nominal flow ( $\Delta_p = 1 \text{ bar}$ )	QN m³/h	180
Гентина на на (Др. 1 2017)	l/min	3000

### **Accessories**

Designation	Article No.	Ident No.
Mounting bracket with nut R 33-55	MV 50	100439
Mounting bracket with two screws, cmpl.	ZW 33	100441
Joiner set	KP 33	100442
Joiner set for narrow diverter block	KP 33 Z	100443
Metal bowl with sight glass (filter)	MS 33 FS	100502
Metal bowl with sight glass and	MS 33 FS-A	100503
fully-automatic drain valve (filter)		
Metal bowl with sight glass (lubricator)	MS 33 NS	100549
Polycarbonate bowl with	KS 33 F-HA	100504
semi-automatic drain valve (filter)		
Polycarbonate bowl with	KS 33 F-A	100505
fully-automatic drain valve (filter)		
Polycarbonate bowl (lubricator)	KS 33 N	100548
Automatic drain	655.6.900	100362
Bowl guard	SK 33	100506

# Main spare parts

Part	Article No.	Ident No.
→ Set of wearing parts Filter element Sight dome(polycarb.) Sight dome (metal)	22.1833.4 633.6.905 1233.7.990 1233.7.909	100444 100507 100392 100393
Pr. gauge Ø 50 mm, G1/4 0 to 10 bar 0 to 16 bar	206-KD 207-KD	101677 101678

© Riegler 6-3



# **Compressed air conditioning**

Article No.	Ident No.
FRL 33 K-HA	100583
FRL 34 K-HA	100584
FRL 33 S	100588
FRL 34 S	100589
FRL 33 M-SR	100593
FRL 34 M-SR	100594