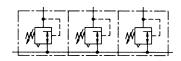
# **Compressed air conditioning**



# Pressure regulating valve Size 0 RB 06 G 1/4 0.1 to 3 bar 0.2 to 6 bar 0.5 to 10 bar

### Typical application



### **Characteristics**

Туре	RB 06		
Port	G 1/4		
Pressure gauge port	G 1/8		
Type of construction	Diaphragm pressure regulator with self-relieving design		
	Lockable adjusting knob on request		
Max. input pressure p₁	16 bar		
Control range p <sub>2</sub>	0.1 to 3 bar / 0.2 to 6 bar / 0.5 to 10 bar		
Mounting position	Any		
Mounting type	Panel mounting, hole Ø30.5  Mounting bracket		
Medium temperature	Max. 60°C		
Ambient temperature	Max. 60°C		
Weight [g]	260 / 310 with pressure gauge		

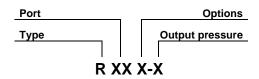
### **Materials**

Part	Material
Head piece (body)	Z 410
Spring bonnet	POM-brass
Diaphragm -	NBR-brass
Pressure spring	Galvanised steel
Valve cone →	NBR-brass
Counter-pressure spring	Stainless steel
O-ring 16 x 2	NBR
Bottom screw	POM
Spring bonnet, lockable	POM-AI
Lock cylinder	Brass

### Accessories

Designation	Order No.	
Nut M 30 x 1.5 Mounting bracket with nut R 11-55	R 11-55 MV 30	
Joiner set(s) for block mounting with other devices	KP 05	

### **Ordering information**



Port		
06	G 1/4	
Options		
K	Lockable adjusting	
	knob	

Order example: RB 06 K-10

### **Description**

- Simple block mounting without tools using conical clamps (Pin max. 12 bar)
- Joiner sets (KP 05) required for block mounting
- Pressure setting can be locked by pushing the knob down
- Flow direction indicated by arrows
- Entry in direction of arrow
- Independent of inlet pressure
- Pressure gauge Ø40 included
- Lockable adjusting knob (on request)

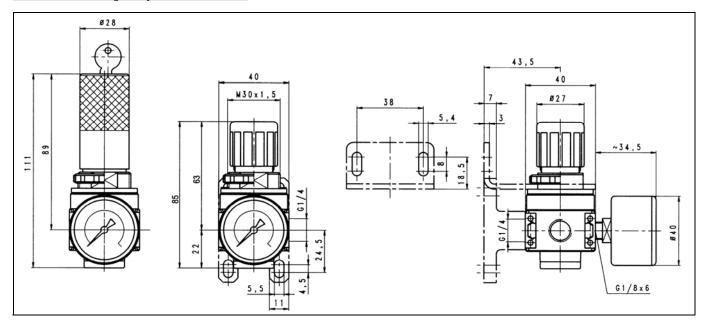
### Main spare parts

Part	Part No.
→ Set of wearing parts - Diaphragm, cmpl Valve cone, cmpl O-ring 16 x 2	22.1805.4

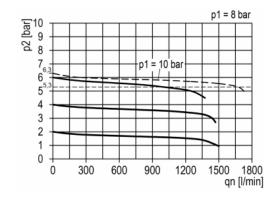
# **Compressed air conditioning**



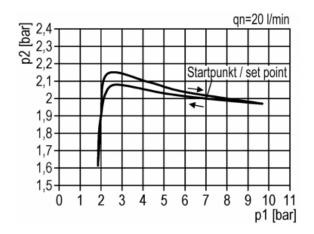
## **Dimensions [mm)**



### Flow characteristic



# **Hysteresis**



### Flow rates

Flow rates at  $p_1 = 10$  bar

Art. No.		RB 06-3	RB 06-6	RB 06-10
Output pressure $p_2 = 6.3$ [bar] Nominal flow ( $\Delta p = 1$ bar)	QN I/min	1700	1700	1700

# **Typical application**

