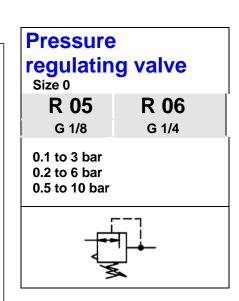


Compressed air conditioning





Characteristics

Туре	R 05	R 06
Port	G 1/8	G 1/4
Pressure gauge port	G 1/8	
Type of construction	Diaphragm pressure regulator with self-relieving design	
	Special versio	ons on request
Max. input pressure p ₁	16 bar	
Control range p ₂	0.1 to 3 bar / 0.2 to 6 bar / 0.5 to 10 bar	
Mounting position	Any	
Mounting type	Panel mounting, hole \emptyset 30.5 Mounting bracket	
Medium temperature	Max. 60°C (other to	emperature
Ambient temperature	Max. 60°C ranges on request)	
Weight [g]	260 / 310 with pressure gauge	

Materials

Part		Material
Head piece (body)		Z 410
Spring bonnet		POM-brass
Diaphragm	\rightarrow	NBR-brass
Pressure spring		Galvanised steel
Valve cone	\rightarrow	NBR-brass
Counter-pressure spring		Stainless steel
O-ring 16 x 2	\rightarrow	NBR
Bottom screw		POM
Spring bonnet, lockable		POM-AI
Lock cylinder		Brass

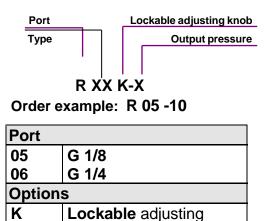
Accessories

Riegler

0

Designation	Order No.
Nut M 30 x 1.5	R 11-55 MV 30
Mounting bracket with nut R 11-55 Joiner set(s) for block mounting with other devices	KP 05

Ordering information



Order example: R 05 K-10

knob

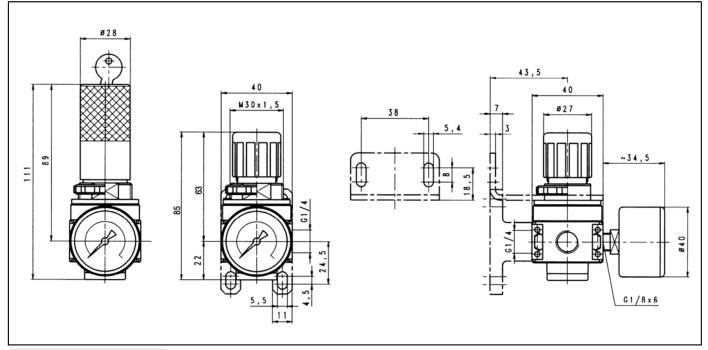
Description

- Block design
- Simple block mounting with other devices using conical clamps (Pin max. 12 bar)
- Joiner sets (**KP 05**) required for block mounting
- Pressure setting can be locked by pushing the knob down
- Flow direction indicated by arrows
- Entry in direction of arrow
- Independent of inlet pressure
- Pressure gauge $\varnothing40$ included
- Pressure gauge can be mounted at both ends
- Lockable adjusting knob (on request)

Compressed air conditioning



Dimensions [mm]

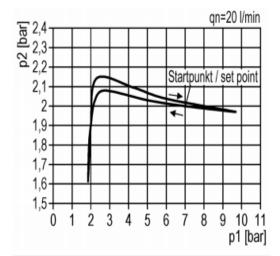


Flow rates

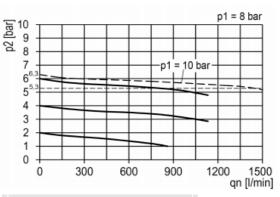
Flow rates at $p_1 = 10$ bar

Art. No.		R 05-3 R 05-6 R 05-10 R 05-16	R 06-3 R 06-6 R 06-10
Output pressure $p_2 = 6.3$ [bar] Nominal flow ($\otimes p = 1$ bar)	QN I/min	1450	1450

Hysteresis



Flow characteristic



Main spare parts

Part	Part No.
→ Set of wearing parts Diaphragm, cmpl. Valve cone, cmpl. O-ring 16 x 2 	22.1805.4
Pr. gauge Ø40, G 1/8 0 to 4 bar 0 to 10 bar 0 to 16 bar 0 to 25 bar	110.44-KD 110.46-KD 110.47-KD 110.37-KDB

© Riegler 2-1